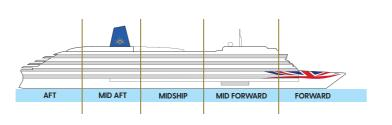
Deck plans

## Aurora

76,152 tonnes. Entered service in 2000 Normal operating capacity: 1,874 guests and 850 crew

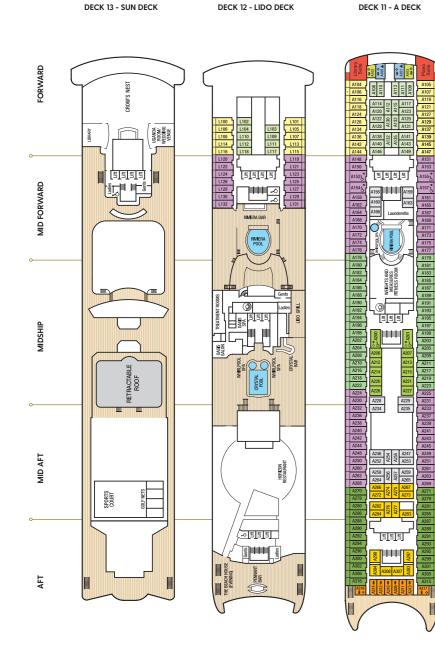
If you'd like to view these deck plans in a little more detail, you can view PDF versions online at **pocruises.com** 

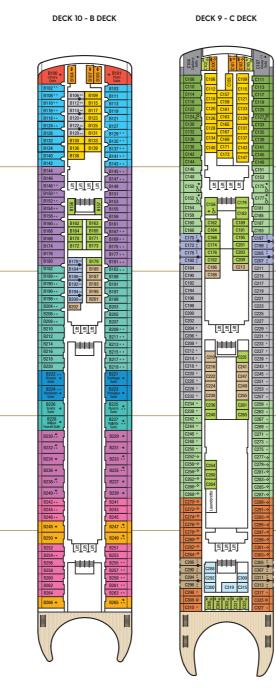
For more information on selecting the right cabin for you see pages 20-21. To find out more about Aurora's cabins, visit **pocruises.com/Aurora** 

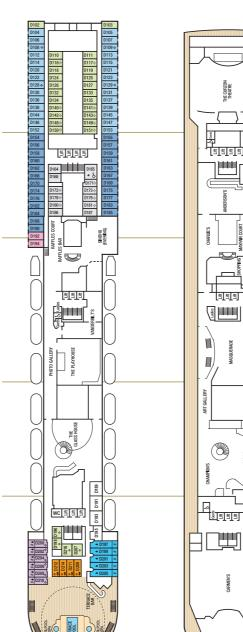


Δ1 Penthouse: Deck B B1 B2 B5 Suite: Decks B & C CB CD Mini-suite: Deck B Balcony cabins Deluxe: Decks B & D EA EB ED EE Standard: Lido & Decks A & C GA GB GC GD GE GF Sea view cabins Larger: Deck C KB KD Larger obstructed view: Deck D K5 Standard: Decks A, B, C, D, E & F LB LC LD LE LF Inside cabins OA OE Larger: Deck B Standard: Lido & Decks A, B, C, D, E & F PA PB PC PD PE PF Single cabins QF Balcony: Deck D RE Sea view: Decks A & C DECK 8 - D DECK DECK 7 - PROM DECK D102 D104 D108 + D112 D114 D120 D122 D128 + D130 D136 D138 D138 D144 D146 D111 D1174 D119 D125 D127 D133 D135 D1414 D1434 D1494 D1514 IE CURZON THEATRE D132 D134 D140-> D142-> D148-> D148-> D150-> D139 D145 D147 ╵╘┋┋┋┋ 퇴퇴퇴퇴 D164 D165 D166 C + 5 D172↔ D173↔ D172↔ D173↔ D178↔ D1791↔ D180↔ D181↔ D186 D187 )172-> )178-> )180-> )186 E144% E148% E152% E156 \* E160 E162 E164 E166 E170 & E172 & E172 & E174 & SINDHU D192 W S لص 555 atte I Ь≋ 目 THE VSS HOUSE 8 Ø VSINO

Ladiss







Suites

## Cabin Notes

- Cabin has one additional bed in the form of a single sofa bed \*\*
- Cabin has two additional beds in the form of a double sofa bed ♦ Cabin has two additional beds in the form of pull-down beds
- Fixed double bed
- ▲ Cabin has a chair instead of a sofa
- Cabins with interconnecting doors
- # Steel fronted balcony
- Cabins with shower only
- View over decks rather than sea view
- Balcony visible from above and/or neighbouring balconies v
- Balcony is partially shaded
- All adapted cabins have a shower only \$
- Suitable for a powered mobility device

Note: all pull-down beds in twin cabins are accessible via a ladder. When pull-down beds are in use, lower beds cannot be converted to a double. Balconies in the forward section of the ship can be overlooked by the bridge.

## DECK 6 - E DECK

## DECK 5 - F DECK

